

1200 New Jersey Ave., SE Washington, D.C. 20590

In Reply Refer To: HSST-1/WZ-441

Greg Spear
The Cortina Companies, Cortina Safety Products
10706 West Grand Ave,
Franklin Park, IL 60131
United States of America

Dear Mr. Spear:

We received your correspondence of November 12, 2021 requesting issuance of a reimbursement eligibility letter under the Federal-aid highway program for the roadside safety system, device, design, product, or hardware (collectively "device") described below. This letter is assigned Federal Highway Administration (FHWA) control number WZ-441.

ELIGIBILITY LETTERS

The FHWA issues Federal-aid reimbursement eligibility letters for new roadside safety devices that are crash tested in accordance with the industry standard of the American Association of State Highway and Transportation Officials (AASHTO) Manual for Assessing Safety Hardware (MASH).

FHWA, the Department of Transportation, and the United States (government) do not regulate roadside safety devices, crash test facilities, or the manufacturing industry. Issuance of eligibility letters is discretionary and provided only as a service to the states. FHWA may, at its discretion, decline to issue, revise, or rescind an eligibility letter. Eligibility letters are only issued by the FHWA headquarters Office of Safety.

Eligibility letters are issued only as notice to the states that a device is eligible for reimbursement under the Federal-aid highway program. They do not establish approval or certification for any other purpose. Issuance of an eligibility letter is not a prerequisite or requirement for state transportation agencies seeking to use Federal-aid funds for roadside safety devices. State agencies may use a device for which an eligibility letter has not been issued and seek Federal-aid reimbursement.

FEDERAL-AID REIMBURSEMENT

The request for issuance of this letter certified the device was crash tested in accordance with the industry standard of AASHTO's MASH. This eligibility letter is based on that certification and the material offered in support of its issuance. The device described below is eligible for reimbursement under the Federal-aid highway program.

Name of system: Cortina QuadraFlex VI Economy Tri-Pod Sign Stand with 48" X 48"

Roll-Up Sign

Type of system: Work Zone Test Level: Test Level 3

Testing conducted by: Applus IDIADA KARCO Engineering, LLC

Date of request: November 12, 2021

Information about the device, including material such as the eligibility request, crash test reports, drawings, or images are included in one or more attachment(s) to this letter.

Eligibility letter WZ-441 is inapplicable to devices, optional equipment, alternate materials, or other features that were not crash tested in accordance with AASHTO's MASH.

This letter is issued only for the subject device as crash tested under AASHTO's MASH. Later modification(s) of the device are not eligible for Federal-aid reimbursement under this letter. Notice of later modification(s) should be given to transportation agencies, facility owners, and operators (collectively "agencies").

Agencies should be provided appropriate information about the device's design, installation, maintenance, materials, and mechanical properties.

Issuance of this letter is discretionary, and it may be revised or rescinded at FHWA's discretion. This letter is not a determination of compliance with the Manual on Uniform Traffic Control Devices for Streets and Highways (MUTCD) or ownership of any intellectual property rights.

This eligibility letter is not a determination by the government that a crash involving the subject device will result in any particular outcome. It is limited to only the device's eligibility for Federal-aid reimbursement.

INTELLECTUAL PROPERTY

Issuance of this eligibility letter does not convey property rights of any sort nor any exclusive privilege. This letter is not authorization or consent by the government for the use, manufacture, or sale of any patented or proprietary system, device, design, product, or hardware for which the requester is not the patent owner. Eligibility letters are not an expression of any view, position, or determination by the government as to the validity, scope, or ownership of any intellectual property rights to a specific device. These letters do not grant, impute, suggest, or otherwise establish any ownership, distribution, or licensing rights to the requester. The government expresses no opinion about the intellectual property rights relating to any device for which this or any other eligibility letter is issued.

PUBLIC DISCLOSURE

To prevent any misunderstanding, and as discussed above, this eligibility letter is assigned FHWA control number WZ-441. It should only be reproduced in full with its attachment(s). This letter and the material offered by the requester supporting its issuance is public information.

All eligibility letters and supporting material are subject to public disclosure under the Freedom of Information Act (FOIA). Eligibility letters are available to the public at https://safety.fhwa.dot.gov/roadway dept/countermeasures/reduce crash severity/.

If you have any questions please contact Aimee Zhang at Aimee.Zhang@dot.gov.

Sincerely,

Michael S. Griffith

Director, Office of Safety Technologies

Office of Safety

Enclosures

1-1-1

Request for Federal Aid Reimbursement Eligibility of Highway Safety Hardware

	Date of Request:	November 12, 2021		New	○ Resubmission
	Name:	Greg Spear			
itter	Company:	The Cortina Companies, Cortina Safet	y Products		
Address: 10706 West Grand Ave. Franklin Park, IL 60131 Country: United States of America					
Suk	Country:	try: United States of America			
To: Michael S. Griffith, Director FHWA, Office of Safety Technologies					

I request the following devices be considered eligible for reimbursement under the Federal-aid highway program.

Device & Testing Criterion - Enter from right to left starting with Test Level

	•			• • •	
System Type	Submission Type	Device Name / Variant	Testing Criterion	Tes Lev	- 1
'WZ': Crash Worthy Work Zone Traffic Control Devices	© Engineering Analysis	Cortina QuadraFlex VI Economy Tri-Pod Sign Stand with 48" x 48" Roll- Up Sign	AASHTO MASH	TL3	

By submitting this request for review and evaluation by the Federal Highway Administration, I certify that the product(s) was (were) tested in conformity with the AASHTO Manual for Assessing Safety Hardware and that the evaluation results meet the appropriate evaluation criteria in the MASH.

Individual or Organization responsible for the product:

Contact Name:	Greg Spear	Same as Submitter 🔀	
Company Name:	The Cortina Companies, Cortina Safety Products	Same as Submitter 🖂	
Address:	10706 West Grand Ave. Franklin Park, IL 60131	Same as Submitter 🖂	
Country: United States of America Same as Submitter			
Enter below all disclosures of financial interests as required by the FHWA `Federal-Aid Reimbursement			

Enter below all disclosures of financial interests as required by the FHWA Federal-Aid Reimbursement Eligibility Process for Safety Hardware Devices' document.

The Cortina Companies, Cortina Safety Products is the manufacturer and marketer of device.

Applus IDIADA KARCO Engineering, LLC (IDIADA KARCO) is an independent research and testing laboratory having no affiliation with any other entity. IDIADA KARCO is actively Involved In data acquisition and compliance/certification testing for a variety of government agencies and equipment manufacturers. The principals and staff of IDIADA KARCO have no past or present financial, contractual or organizational interest in any company or entity directly or indirectly related to the products that KARCO tests. If any financial interest should arise, other than receiving fees for testing, reporting, etc., with respect to any project, the company will provide, In writing, a full and immediate disclosure to the FHWA.

PRODUCT DESCRIPTION

New Hardware or	Modification to
Significant Modification	Existing Hardware

Product Description of QuadraFlex VI Economy Tri-Pod Sign Stand with 48" x 48" Roll-Up Sign (Reference Drawing 07-822-1 Economy Tri-Pod, Standard Roll-Up Sign)

The QuadraFlex VI Economy Tri-Pod Sign Stand is a work-zone traffic control device used to display traffic control signs.

Further Description:

The Cortina Companies QuadraFlex VI Economy Tri-Pod Sign Stand with 48" x 48" Roll-Up Sign is a work-zone traffic control device. For this test, a 48" x 48" roll-up sign was installed on the sign stand. The as-tested device consisted of a base assembly, and 48" x 48" roll-up sign. The assembled device had a total mass of 8 lbs. (3.63 kg) and total height of 79 in. (2.01 m) from the ground. For this test, one (1) 30 lbs (13.6 kg) sandbag was used. The base assembly consists of, three (3) 1" steel tube legs, one (1) plate, one (1) anchor, and four (4) catch brackets. The two (2) front legs are 60.23 in. (1.53 m) long with two (2) catch brackets on each leg to allow the sign to rest on it. The one (1) rear leg is 61.51 in. (1.56 m) long. The three (3) legs of the Economy Tri-Pod are secured together by an anchor and plate. For this test, the two (2) front legs of the tripod were placed on the ground 62.32 in. apart (1.58 m) and at an angle of 60 degrees. The rear leg was placed 42.98 in. (1.09 m) apart from the front two (2) legs and at an angle of 45 degrees.

The QuadraFlex VI Economy Tri-Pod Sign Stand was tested with a 48" x 48" roll-up sign for this test. The roll-up sign is made up of the flexible substrate sign mounted to two (2) fiberglass cross brace ribs measuring 1.25 in. wide by 65.0 in. long each.

CRASH TESTING

By signature below, the Engineer affiliated with the testing laboratory, agrees in support of this submission that all of the critical and relevant crash tests for this device listed above were conducted to meet the MASH test criteria. The Engineer has determined that no other crash tests are necessary to determine the device meets the MASH criteria.

Engineer Name:	Noah Partida		
Engineer Signature:	Noan Partiga 🔷 🛝	Digitally signed by Noah DN: cn=Noah Partida, o, c Date: 2022.06.01 15:56:28	ou, email=noah.partida@idiada.com, c=US
Address:	9270 Holly Road, Adelanto, CA 92301 Same as Submitter		Same as Submitter
Country:	United States of America Same as Submitter 🖂		

A brief description of each crash test and its result:

Required Test	Narrative	Evaluation
Number	Description	Results
3-70 (1100C)	Designed to evaluate the ability of a small vehicle to activate any breakaway, fracture, or yielding mechanism. Is considered optional for work-zone traffic control devices weighing less than 220 lbs (100 kg). The as-tested device weighed 10 lbs (5 kg) and therefore Test 70 was not performed.	Non-Relevant Test, not conducted

		Page 3 of 5
Required Test Number	Narrative Description	Evaluation Results
3-71 (1100C)	An 1100C test vehicle approached the test article at a nominal speed of 62 mph (100 km/h). The QuadraFlex VI Economy Tri-Pod Sign Stand impact was oriented at 90° and 0°. The test vehicle impacted the 90° CIA device at a speed of 62.96 mph (101.33 km/h). The vehicle's front bumper first made contact with the lower mast's front left leg. Upon impact, the roll-up sign and the leg deformed around the vehicles's front bumper. As the vehicle proceeded forward, the upper and lower masts separated and overpassed the vehicle. The occupant compartment was not penetrated and the MASH deformation limits were not exceeded. The test vehicle impacted the 0° CIA device at a velocity of 61.55 mph (99.05 km/h). The vehicle's front bumper made contact with the lower masts front legs and the roll-up sign. The legs deformed around the vehicle's front end and remained intact. As the vehicle proceeded forward, the upper and lower masts separated and then overpassed the vehicle. The occupant compartment was not penetrated and the MASH deformation limits were not exceeded. The QuadraFlex VI Tri-Pod Sign Stand met all the requirements for MASH Test 3-71.	PASS

			rage 4 Or 3
3-72 (2270P)	A 2270P test vehicle approached the test article at a nominal speed of 62 mph (100 km/h). The QuadraFlex VI Economy Tri-Pod Sign Stand impact was oriented at 90° and 0°. The test vehicle impacted the 90° CIA device at a velocity of 65.54 mph (105.48 km/h). The vehicle's front bumper first made contact with the upper mast's roll-up sign and the lower mast's front left leg. Upon impact, the lower and upper masts wrapped around the front of the vehicle. As the vehicle proceeded forward, the upper and lower masts separated and then overpassed the vehicle. The occupant compartment was not penetrated and the MASH deformation limits were not exceeded. The test vehicle impacted the 0° CIA device at a velocity of 63.97 mph (102.95 km/h). The vehicle's front bumper first made contact with upper mast's roll-up sign and the lower mast's front left leg. Upon impact, the device deformed around the vehicle's front end and broke apart. The occupant compartment was not penetrated and the MASH deformation limits were not exceeded. The QuadraFlex VI Economy Tri-Pod Sign Stand met all the requirements for MASH Test 3-72.	PASS	rage 4 OI 3

Full Scale Crash Testing was done in compliance with MASH by the following accredited crash test laboratory (cite the laboratory's accreditation status as noted in the crash test reports.):

Laboratory Name:	Applus IDIADA KARCO Engineering, LLC.		
Laboratory Signature:	Noah Partida	Digitally signed by Noah DN: cn=Noah Partida, o, Date: 2022.06.01 15:56:0	ou, email=noah.partida@idiada.com, c=US
Address:	9270 Holly Road, Adelanto, CA 92301		Same as Submitter
Country:	United States of America		Same as Submitter 🔀
Accreditation Certificate			•
Number and Dates of current	TL 371: July 1, 2019 - July 1, 2022		
Accreditation period :			

Submitter Signature*: Greg Spear Digitally signed by Greg Spear Date: 2022.06.02 07:35:28

Submit Form

Attach to this form:


- 1) Additional disclosures of related financial interest as indicated above.
- 2) A copy of the full test report, video, and a Test Data Summary Sheet for each test conducted in support of this request.
- 3) A drawing or drawings of the device(s) that conform to the Task Force-13 Drawing Specifications [Hardware Guide Drawing Standards]. For proprietary products, a single isometric line drawing is usually acceptable to illustrate the product, with detailed specifications, intended use, and contact information provided on the reverse. Additional drawings (not in TF-13 format) showing details that are relevant to understanding the dimensions and performance of the device should also be submitted to facilitate our review.

FHWA Official Business Only:

Eligi	bility Letter	
Number	Date	Key Words

MASH 2016 Test 3-71 Summary

90° CIA 0° CIA



GENERAL INFORMATION	
Test Agency	Applus IDIADA KARCO
Test Number	P40339-01
Test Designation	MASH 3-71
Test Date	3/30/21
TEST ARTICLE	
Name / Model	Quadraflex VI Economy Tri-Pod Sign Stand with 48" x 48" Roll-Up Sign
Туре	Work-Zone Device
Device Height	5.1 ft. (1.6 m)
Key Elements	Leg Assembly, Roll-Up Sign
Road Surface	
TEST VEHICLE	
Type / Designation	1100C
Year, Make, and Model	2015 Kia Rio
Curb Mass	2,528.7 lbs (1,147.0 kg)
Test Inertial Mass	2,449.3 lbs (1,111.0 kg)
Gross Static Mass	2,622.4 lbs (1,189.5 kg)

Impact Conditions	
Impact Velocity Device 1	.62.96 mph (101.33 km/h)
Impact Velocity Device 2	.61.55 mph (99.05 km/h)
Device 1 Location / Orientation	.19.0 in. (483 mm) From Vehicle
	Centerline on Passenger Side
Device 2 Location / Orientation	.13.7 in. (349 mm) From Vehicle
	Centerline on Driver Side
Device 1 Angle	90.0°
Device 2 Angle	0.0°
Device 1 Kinetic Energy	324.6 kip-feet (440.1 Kilojoules)
Device 2 Kinetic Energy	310.1 kip-feet (420.5 Kilojoules)
Minimum KE Required	288 kip-feet (390 Kilojoules)
Exit Conditions	
Device 1 Exit Velocity	62.40 mph (100.4 km/h)
Device 2 Exit Velocity	60.74 mph (97.8 km/h)
Vehicle Resting Position	. 297.7 ft. (90.7 m) Downstream
	2.2 ft. (0.7 m) Left
90° - Vehicle Stability	Satisfactory
0° - Vehicle Stability	
90° - Maximum Roll Angle	•
90° - Maximum Pitch Angle	.Did Not Exceed 75°
0° - Maximum Roll Angle	.Did Not Exceed 75°
0° - Maximum Pitch Angle	

13


Occupant Risk	
Longitudinal OIV	Not Applicable*
Lateral OIV	Not Applicable*
Longitudinal RA	Not Applicable*
Lateral RA	Not Applicable*
THIV	Not Applicable*
PHD	Not Applicable*
ASI	Not Applicable*
Test Article Deflections	
90° - Device Debris Field (longitudinal)	74.0 ft. (22.6 m)
90° - Device Debris Field (lateral)	31.7 ft. (9.6 m)
0° - Device Debris Field (longitudinal)	156.5 ft. (47.7 m)
0° - Sign Debris Field (lateral)	9.7 ft. (3.0 m)
Vehicle Damage	
Vehicle Damage Scale	12-FD-1
CDC	12FDAW1
90° - Maximum Deformation	MASH Deformation Limits Not
	Exceeded 0.0 in. (0 mm)
0° - Maximum Deformation	··· MASH Deformation Limits Not Exceeded 0.0 in. (0 mm)

^{*} Not Applicable, device weighs less than 220 lbs (100 kg)

Figure 2 Summary of Test 3-71

MASH 2016 Test 3-72 Summary

90° CIA 0° CIA



General Information			
Test Agency	. Applus IDIADA KARCO		
Test Number	.P40340-01		
Test Designation	. MASH 3-72		
Test Date	.4/6/21		
Test Article			
Name / Model	- QuadraFlex VI Economy Tri-Pod Sign Stand with 48" x 48" Roll-Up Sign		
Type	Work-Zone Traffic Device		
Device Height			
	Leg Assembly, Roll-Up Sign		
Road Surface			
Test Vehicle			
Type / Designation	2270P		
Year, Make, and Model	.2015 Ram 1500		
Curb Mass	5,044.1 lbs (2,2880.0 kg)		
Test Inertial Mass	.5,009.9 lbs (2,272.5 kg)		
Gross Static Mass	5,009.9 lbs (2,272.5 kg)		
Test Vehicle Type / Designation Year, Make, and Model Curb Mass Test Inertial Mass	2270P .2015 Ram 1500 .5,044.1 lbs (2,2880.0 kg) .5,009.9 lbs (2,272.5 kg)		

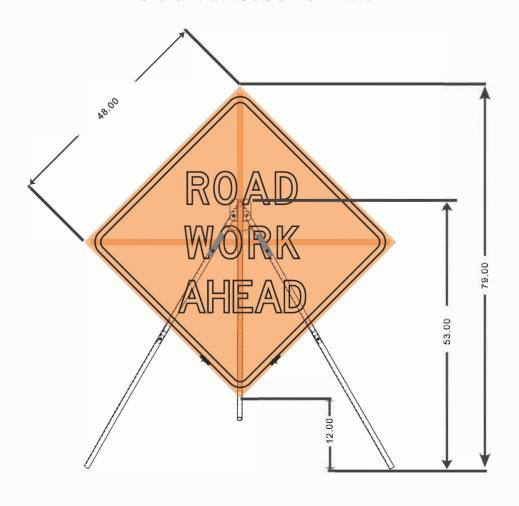
Impact Conditions	
Impact Velocity Device 1	65.54 mph (105.48 km/h)
Impact Velocity Device 2	63.97 mph (102.95 km/h)
Device 1 Location / Orientation	.23.2 in. (591 mm) From Vehicle
	Centerline on Passenger Side
Device 2 Location / Orientation	,
	Centerline on Driver Side
Device 1 Angle	. 90.0°
Device 2 Angle	. 0.0°
Device 1 Kinetic Energy	719.4 kip-feet (975.5 Kilojoules)
Device 2 Kinetic Energy	. 685.4 kip-feet (929.2 kilojoules)
Minimum Required KE	594.0 kip-feet (806.0 Kilojoules)
Exit Conditions	
Device 1 Exit Velocity	. 65.08 mph (104.7 km/h)
Device 2 Exit Velocity	. 63.75 mph (102.6 km/h)
Vehicle Resting Position	.349.3 ft. (106.5 m) Downstream
	5.8 ft. (1.8 m) Left
90° - Vehicle Stability	
0° - Vehicle Stability	.Satisfactory
90° - Maximum Roll Angle	Did Not Exceed 75°
90° - Maximum Pitch Angle	.Did Not Exceed 75°
0° - Maximum Roll Angle	.Did Not Exceed 75°
0° - Maximum Pitch Angle	Did Not Exceed 75°
,	

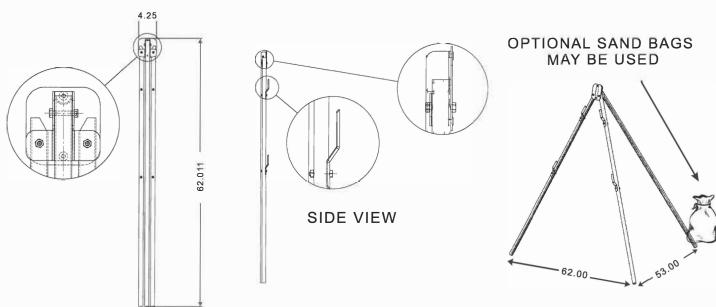
	Occupant Risk			
	Longitudinal OIV	.Not Applicable*		
	Lateral OIV	Not Applicable*		
	Longitudinal RA	Not Applicable*		
	Lateral RA	Not Applicable*		
	THIV	. Not Applicable*		
	PHD	Not Applicable*		
	ASI	Not Applicable*		
	Test Article Deflections			
	90° Sign Debris Field (longitudinal)	92.4 ft. (28.2 m)		
	90° Sign Debris Field (lateral)	39.9 ft. (12.1 m)		
	0° Sign Debris Field (longitudinal)	161.2 ft. (49.1 m)		
	0° Sign Debris Field (lateral)	14.8 ft. (4.5 m)		
Vehicle Damage				
	Vehicle Damage Scale	12-FD-1		
	CDC	. 12FDAW1		
	90° - Maximum Deformation			
		Exceeded (0.0 in.) 0 mm		
	0° - Maximum Deformation	. MASH Deformation Limits Not		
		Exceeded (0.0 in.) 0 mm		

^{*} Not Applicable, device weighs less than 220 lbs (100 kg)

Figure 2 Summary of Test 3-72

CORTINA SAFETY PRODUCTS QUADRAFLEX VI ECONOMY TRI-POD SIGN STAND





STORAGE DIMENSIONS

WEIGHT 10 LB

OPEN FOOTPRINT

